



Do we deserve five stars? Share your experience **Did we mess up?** Let our friendly support team make it right

leave an amazon review

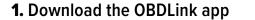
facebook.com/obdlink twitter.com/obdlink



support@obdlink.com







visit www.obdlink.com/apps

or scan the QR code

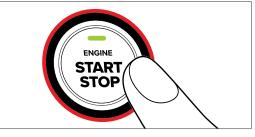
2. Start the engine

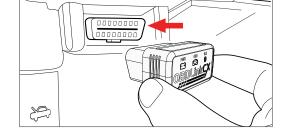
3. Plug CX into the OBD port

4. Launch the OBDLink app and tap "Connect"5. Allow location services while using app









OBD port is usually in driver's footwell

If prompted for a PIN, please enter

00

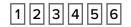
CONNECT

MONITORS

'I⊂\$\$\V~-.

LOGS

. 7





Location data is used to enable the map feature and stays on the device